



WE VALUE EACH OTHER & ACHIEVE OUR GOALS



The mission of Miami Valley Academies is to provide a quality lifelong education based on individuality, opportunity, creativity, community pride, and belief in each person's ability to learn.



Educational Resource Consultants of Ohio, Inc., (ERCO) sponsor of the school, is legally mandated to provide oversight, monitoring and technical assistance. All community school sponsors are required to submit a written report of the evaluation results of the school's academic, financial, and organizational performance as well as the school's legal compliance to the Ohio Department of Education. This report must be made available to parents of students enrolled in the community school by November 30th of each year (OAC3301-102-05 (A) (3)). An annual report regarding the performance of this school and other schools under the sponsorship of ERCO will be posted on our website www.ercoinc.org no later than November 30th of the current school year. Parents are urged to review this report, as well as other monitoring and evaluation reports concerning the school. These reports are available at the school, or the sponsor's office. The reports are generated to provide you with a full comprehensive understanding of the school's performance.



Vision Statement

- Every person can learn.
- Learning is a lifelong process.
- The family is the most influential relationship that impacts a person's development.
- Moral and ethical standards are essential.
- Mutual respect is imperative.
- Every person has intrinsic value. is unique, and is important to our academy.
- Change is inherent in growth.
- High Expectations result in strong performance.

School Administration



Marvis Meeks Administrator

Miami Valley Academies 5656 N. Springboro Pike Dayton, OH 45449

School Board

Chris Anderson President

Dr. Prosper Doamkepor Director

Gina Detate Director

Jennifer Zwiers Director

Jon Sharrah Vice-President



FTE:..... Total Operating Re Total Operating Ex **Total Federal Gran** Total Assets: Total Liabilities: . Presentation Excludes GASE

Amounts Obtained From June 30, 2022 Board Financial Reports- Unaudited





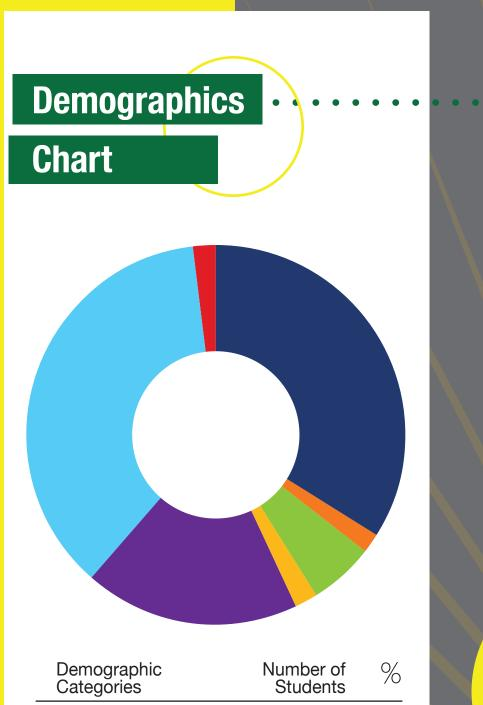






evenues:	.\$2,031,975.00
(penditures:	. \$1,949,169.06
nts:	\$779,485.00
	\$376,278.05
	\$170,531.76
B 68	
no 20 2022 Roard H	Einancial Ponorte- Unau





African American	37	35.58
Asian/Pac. Islander	. 1	0.96
Hispanic.	. 4	3.85
American Indian/Native Alaskan	. 1	0.96
Multiracial	20	19.23
White, Non-Hispanic	40	38.46
Not Specified	. 1	0.96
	Asian/Pac. Islander	African American. 37 Asian/Pac. Islander. 1 Hispanic. 4 American Indian/Native Alaskan. 1 Multiracial. 20 White, Non-Hispanic. 40 Not Specified. 1

Attendance

Rate

89.6%

School

Achievement

Highlights

- Our students successfully reached their reading and math progress Monitoring Goals.
- MVA successfully completed its first statewide speech contest.

Partnerships

- Central State University
- Girl Scouts
- Miami Valley Career Technical Center
- Ohio State University Extension

Events

- Muffins with Mom
- Student Showcase











By the end of 2024, our teachers and staff will participate in a Professional Learning Community Plan. This formal process includes includes tailored procedures, development, and strategies, that will decrease teacher turnover and increase student achievement by one proficiency level, as measured by MAP RIT score growth.

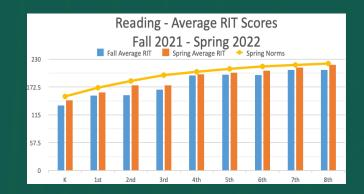
By the end of the 2023-24 School Year, 50% of our students will score proficient or better on the ELA and Math state assessments, or will demonstrate at least 1.5 years of growth annually on the NWEA Map test for ELA and Math. 50% of K-2 students will move to on-track status on the NWEA Map test for Reading and Math.

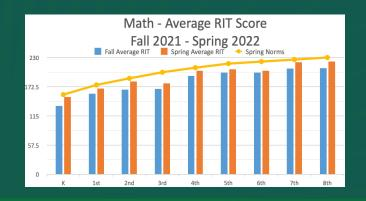
By 2024, the school will create and maintain a comprehensive plan for engaging, students, parents and community partners resulting in an overall attendance percentage of 93% and a decrease in suspensions by 10% and office referrals by 20%.



MVA	Fall	Spring	
Reading	Average RIT	Average RIT	Spring Norms
К	134	145	153
1st	155	161	171
2nd	156	176	185
3rd	167	176	197
4th	196	199	204
5th	198	202	210
6th	197	206	215
7th	208	213	218
8th	208	218	221

MVA	Fall	Spring	
Math	Average RIT	Average RIT	Spring Norms
К	135	152	157
1st	159	169	176
2nd	167	183	189
3rd	168	179	201
4th	194	204	210
5th	200	207	218
6th	200	204	222
7th	208	221	226
8th	209	222	230





State Report Card

Ohio School Report Cards

🔶 Miami Valley Academies 👘 School at a glance 🗸

2021 - 2022 Report Card for Miami Valley Academies

The Ohio School Report Cards include performance information provided by schools and districts including academic, financial, and opportunity to learn data. Some of this data is then combined into six components that receive star ratings to indicate the level of performance for the school and district.

Progress

Achievement ***** This component represents whether Needs support to student performance on state tests meet state met established thresholds and how standards in well students performed on tests academic overall achievement. 55.2%

Performance Index

The Graduation Component is a measure of the four-year adjusted cohort graduation rate and the five year adjusted cohort graduation rate.

Early Literacy This component looks at how

Overal

successful schools are at improving reading for at-risk students in grades K-3. Improving K-3 Literacy

Graduation Rates

Graduation

This school is not evaluated for graduation rate because the are not enough students in the graduating class.



This component looks closely at the growth all students are making based on their past performances.

**** Evidence that the school met student growth expectations

Gap Closing The Gap Closing Component is a measure of the reduction in educational gaps for studen subaroups.

Annual Performance Goals

***** Needs support to meet state standards in closing educational gaps.

14.3%

≡

***** Needs significant support to meet state standards in early literacy (K-3).

7.4% 16.7% Third Grade Reading Proficiency... 100.0% Promotion to Fourth Grade

College, Career, Workforce and Military Readiness This component looks at how wellprepared Ohio's students are for future opportunities, whether training in a technical field or preparing for work or college

Students who are Ready

NC



5656 N. Springboro Pike Dayton, OH 45449 937-294-4522 www.miamivalleyedu.org

MVAcademies

.

. . . .

.